

Outside Activity Tracking System

APM-671 Faculty User Guide





Please begin by clicking the button below.

Log in to OATS

The UC-wide Outside Activity Tracking System (OATS) initiative and implementation will develop, deploy, and operationalize a multi-campus Conflict of Commitment system that facilitates the collection, review, approval, and reporting of faculty outside professional activities for the seven initial adopter campuses.

Policies

- APM-670, UC Health Sciences Compensation Plan
- APM-671, Conflict of Commitment and Outside Activities of Health Sciences Compensation Plan Participants
- APM-025, UC University Policy Regarding Academic Appointees
- APM-240, UC Appointment and Promotion, Deans
- APM-246, UC Appointment and Promotion, Faculty Administrators

Table of Contents

1	GETT 1.1	ING STARTED	
	1.2	Workspace Overview	4
2	USIN 2.1	G THE SYSTEM Outside Professional Activity Categories	
	2.2	Entering an Outside Professional Activity	7
	2.3	Edit an Activity	9
	2.4	Delete an Activity	10
	2.5	Reporting Earnings/Effort	11
	2.6	Edit or Delete Earnings/Effort	12
	2.7	Summer Hours	13
3	PRE-/ 3.1	APPROVAL FORMSPrior Approval Workflow	
	3.2	Category I Form	15
	3.3	Student Involvement Form	16
	3.4	Exceed Time and/or Earnings Threshold for Fiscal Year Requirement(s) Form	18
	3.5	Requesting to Retain Earnings	19
4	ANN	UAL CERTIFICATION	20
	4.1	How to Complete Annual Certification	20
	4.1.1	Annual Certification - Action Required	21
5	APPE 5.1	NDIX A Deans and Faculty Administrator Workspace Overview	
6		NDIX B	
U	6.1	General Terms	
	6.2	Category I Terms	24
	6.3	Category II Terms	24
	6.4	Category III Terms	25

1 GETTING STARTED

UC Outside Activity Tracking System (OATS) is a new and efficient way for faculty, deans, and faculty administrators to track, manage and annually certify outside professional activities. UC OATS is an interactive web-based system that facilitates the reporting of outside professional activities and determines appropriate review and approval requirements, enabling users to comply with the University of California, Conflict of Commitment policies: general campus faculty (APM 025) and health sciences compensation plan participants (APM 671).

For faculty who are also covered under additional policies click here: <u>deans (APM 240)</u> and <u>faculty administrators 100% time (APM 246)</u>.

In UC OATS you can:

- Report and manage outside professional activities
- Submit and view the status of conflict of commitment forms
- Track time spent on outside professional activities
- Track earnings
- Complete annual certification
- Comply with UCOP Conflict of Commitment policies

1.1 Logging into UC OATS

To log into UC OATS,

- (1) Open the https://info.ucoats.org/pages/training.
- (2) Click on the Access UC OATS Portal button to select your campus.

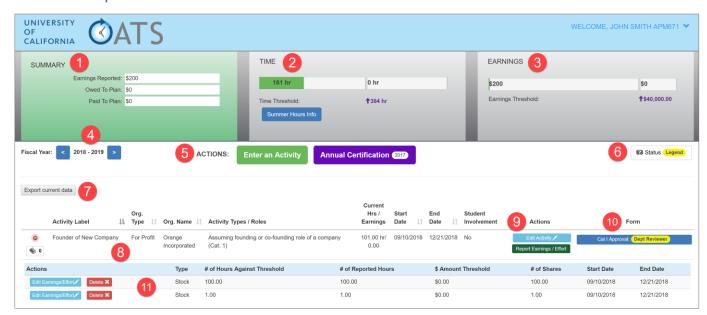


(3) Click the Log in to OATS button.



(4) Log into UC Oats using your campus logon ID. If you experience issues logging in contact campus support for assistance.

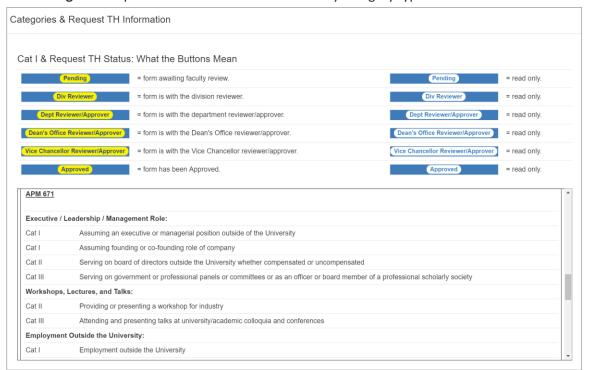
1.2 Workspace Overview



The following is an overview of the UC OATS workspace tailored to faculty who fall under the <u>UC policy</u> <u>APM 671</u>. Refer to the corresponding numbers in the image above for detailed information. Note: Deans and Faculty Administrators refer to <u>Appendix A</u> for a detailed overview of your UC OATS workspace.

- (1) Summary Total reported earnings and plan balance
 - o Earnings Reported indicates total earnings reported in activities
 - Owed To Plan indicates earnings owed to the plan
 - o Paid To Plan indicates total amount paid to the plan
- (2) Time Progress Bar Total number of hours reported for all activities
 - Green indicates the total number of hours reported within the threshold
 - Gold indicates the total number of hours that exceed the threshold
 - Summer Hours Info A new progress bar will appear once you have input your summer hours for the summer period. The length of the bar is caculated relative to how many hours you are drawing summer salary from the University. The "Summer Hours Info" button only appears at the beginning of the summer for that calendar year, and once salary-draw hours have been reported, it converts to an hours bar indicating the number of hours of Outside Professional Activity you are eligible for. The "Summer Hours Info" button is then converted to the blue "pencil" icon which is used as "edit" across the system.
- (3) Earnings Progress Bar Total reported earnings
 - Green indicates earnings below the threshold
 - o Gold indicates earnings exceeding the threshold
- (4) **Fiscal Year** The fiscal year of the current reporting period (e.g., 07/01/18--6/30/19). Click either the forward or back arrow to change the fiscal year.
- (5) Actions
 - Enter an Activity Click the Enter an Activity button to enter a new activity, additional forms may appear depending on the type of activity you select.
 - Annual Certification The Annual Certification button will be made available towards the end of the fiscal year.

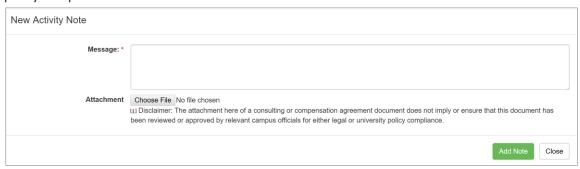
(6) Status Legend – Explanation of form status and activity category types.



- (7) **Export Current Data** Click the **Export current data** button to download the current activity data into an Excel spreadsheet (.xlsx).
- (8) Reported Activities corresponds to actions that are available for each activity



- Expand Button click to expand the activity record to view, edit, or delete reported effort
- © Collapse Buttons click to hide the activity record
- Notes click to view, add notes and/or attachments to the activity for reviewer(s) and approver(s). Reviewers and approvers can also add notes for you and other reviewers and approvers. Important note: there is no delete option and all notes and attachments are visible to anyone who has access to the record in a reviewer/approver's queue. You can also attach relevant files such as consulting or compensation agreement. However, attaching it here does not mean that it has been reviewed or approved by relevant campus officials for either legal or university policy compliance.





- (9) **Actions** the list of available actions for each activity.
 - Edit Activity you can update the Activity Label, Type, Organization Name, and you can add a student to your activity
 - Report Earnings/Effort Add earnings/effort to the listed activity
 - Delete Removes the selected activity. This option is only available when there are no reported earnings/effort on the activity.
- (10) **Forms** Forms associated to related activity record that have been submitted for review and preapproval. The current status of the form will be highlighted in yellow. Click the form to view or print.
- (11) Earnings/Effort Actions Available actions for reported earnings/effort
 - Edit Earnings/Effort Update time spent and compensation received from this activity
 - Delete Removes the selected earnings/effort details

2 USING THE SYSTEM

2.1 Outside Professional Activity Categories

There are three category of activities in UC OATS, category I, category II, and category III. When a new activity is reported in UC OATS the system will automatically determine the category level and populate the required forms (if necessary).

Category I activities require prior approval because they are most likely to create a conflict of commitment. (e.g. Teaching outside of the University, Employment outside the University, etc.)

- Category I activities must be reported in UC OATS and receive approval before the faculty member may begin to engage in the activity.
- Category I activities count towards the faculty member's maximum outside professional activities time and earnings thresholds.

Category II activities are typically shorter-term activities that have lesser potential for conflict of commitment. These activities do not require prior approval unless a student is involved in the activity (e.g. Serving on board of directors outside the University, Providing or presenting a workshop for industry, etc.).

- Category II activities must be reported in UC OATS, but prior approval is not required unless there is student involvement.
- Category II activities count towards the faculty member's maximum outside professional activities time and earnings threshold.

Category III activities are within the course and scope of University employment. As such, they are less likely to raise conflict of commitment issues, so they do not require prior approval unless you are involving a student (e.g. Developing scholarly or creative works, Reviewing manuscripts, acting in an editorial capacity).

Category III activities do not require disclosure in annual reporting and do not require prior approval
unless there is student involvement. Category III activities do not count towards the faculty member's
maximum outside professional activities time threshold.

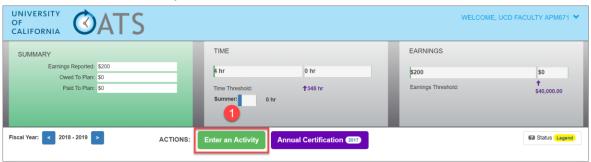
Review the APM-671 policy for specifics regarding category levels.

2.2 Entering an Outside Professional Activity

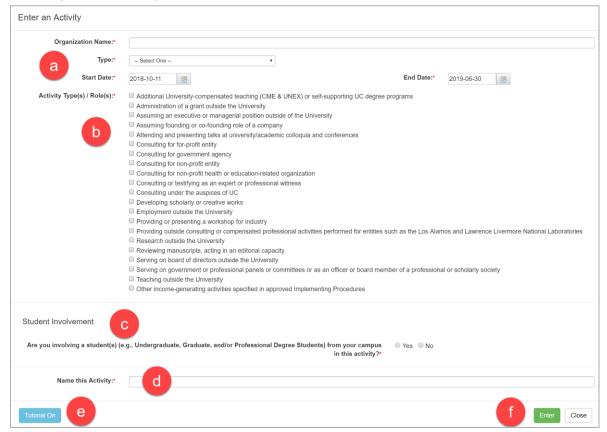
Before you engage in an outside professional activity, you will need to enter it in UC OATS. Based on the information you provide, UC OATS will automatically determine the category level of the activity and if prior approval is required. Prior approval is required for Category I activities and for any activities involving a student.

To report a new activity,

1. Click the Enter an Activity button.

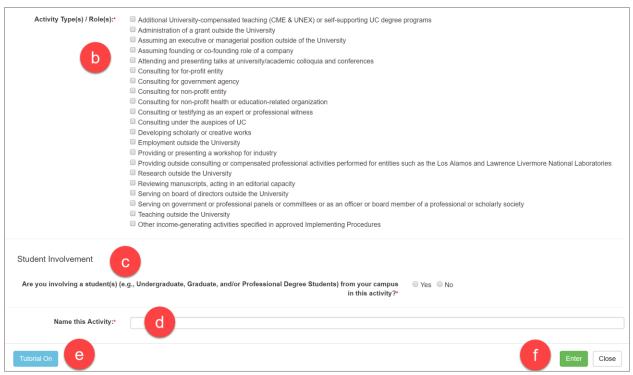


2. Complete the activity form.



(a) Enter an Activity

- **Organization Name** Enter the name of the organization with no abbreviations. e.g. "AHA" should be "American Heart Association"
- Type Indicate if the organization is for-profit or non-profit
- Start / End Date Enter the start and end date of the activity. Note: the dates must fall within the fiscal year, July 1 June 30th. (On the prior approval form, you have the ability to request approval for activities that go beyond the fiscal year. Approvals are generally for one fiscal year but may be granted for a longer term depending on your campus, not to exceed five years.)



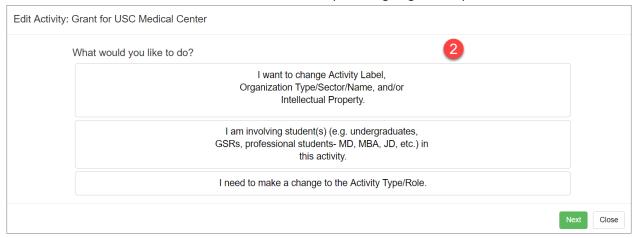
- (b) Activity Type(s) / Role(s) Select the type of activity(s) you plan to participate in. UC OATS will automatically determine if an activity is Category I, II or III and if prior approval is needed. Note Category III activities only need to be recorded when there is student involvement.
- (c) **Student Involvement** Indicate if you will involve a student in the activity. Student involvement in an activity requires pre-approval for category I, II, and III activities. Involvement of students means any substantive activity in which the student participates, whether the student is compensated or uncompensated.
- (d) Name this Activity Enter a descriptive activity label. e.g. "Lecture at USC Rossier School of Education Research Lecture Series".
- (e) **Tutorial Off / On** The tutorial text contains helpful details and may be accessed by hovering over the content on the forms, when available. Tutorial text is turned on automatically. When the button is "Tutorial On", that means the tutorial text is on. Click the tutorial button to turn the text off or on.
- (f) **Enter** Click **Enter** to submit the activity. If the activity requires pre-approval, an additional form will appear. Once the form(s) is completed, it will be routed to the appropriate reviewer(s) and approver(s).

2.3 Edit an Activity



To make a change to an activity,

- (1) Click the Edit Activity button.
- (2) Select an option and make the necessary changes.
 - The only change that cannot be made immediately is the Activity Type/Role as this change could affect the classification and therefore interrupt an ongoing review process.



To update the activity type, enter a description of the change you would like to make. The reviewer will be notified and will provide you with further guidance.



2.4 Delete an Activity

To delete an activity,

(1) First, delete all earnings/effort from the activity, if applicable.



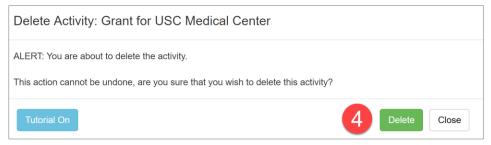
(2) Click **Delete** on the disclaimer to confirm. (repeat steps 1 and 2 until all earnings/efforts have been removed)



(3) Once all effort have been removed, the **Delete** button will become available. Click the **Delete** button.



(4) Click **Delete** on the disclaimer to confirm.



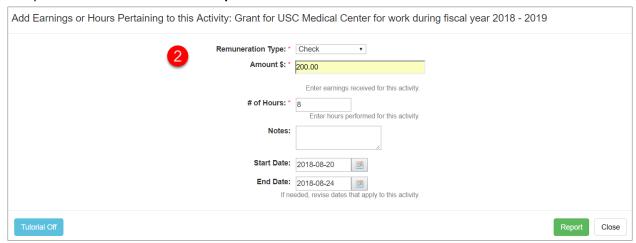
2.5 Reporting Earnings/Effort

Once you receive approval (if necessary), you may begin engaging in the activity. To report effort,

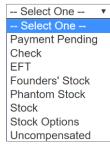
(1) Locate the activity and click the **Report Earnings/Effort** button.



(2) Complete the form and then click Report.



- Remuneration Type Select the method of compensation you received
- o Amount \$ / # of Shares Enter the amount of money or shares you received
- o # of Hours Enter the total number of hours you performed for the activity
- Notes You may enter notes for the add notes for the reviewer(s) and approver(s)
- Start & End Date Select the start and end date of the period in which the effort occurred



Note: You may view the reported effort by clicking the activity of expand button.



2.6 Edit or Delete Earnings/Effort

To edit or delete a reported earnings/effort,

(1) Click the o expand button.



a. To edit the earnings/effort, click the Edit Earnings/Effort.



b. To delete earnings/effort click Delete.



c. To hide the reported earnings/effort, click the ocollapse button



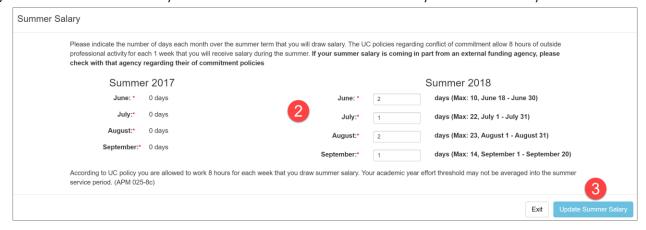
2.7 Summer Hours

During summer months, the **Summer Hours Info** button will appear. If you plan on drawing UC salary over the summer term, do the following:

(1) Click the Summer Hours Info button.



(2) Indicate the number of days each month over the summer term that you will draw salary.



(3) Click the Update Summer Salary button.

The summer time threshold bar will appear with the total number of available summer hours based on the number of weeks you indicated. Please consult the <u>APM- 671 policy</u> to understand your obligations to the university while engaging in outside professional activities during the summer period.

(4) Click the edit icon to update the number of summer weeks.

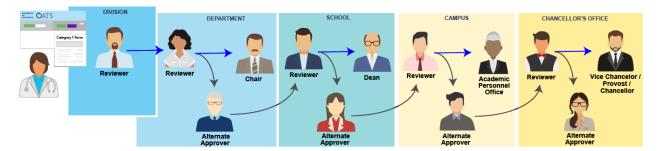


3 PRE-APPROVAL FORMS

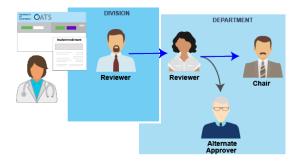
3.1 Prior Approval Workflow

The required prior approval workflow, unit names, and approvers may vary based on campus structure. The following is an example of the approval workflow.

Category I and Exceed Time Threshold Approval Workflow



Student Involvement and Annual Certification Approval Workflow



Workflow Example

Faculty member Dr. Liang wants to teach a semester outside the university.

1. **Faculty:** Dr. Liang enters a new activity "Teaching outside the University" in UC OATS. The system determines the activity is category I and populates a Category I form. Dr. Liang fills out the form and submits it.

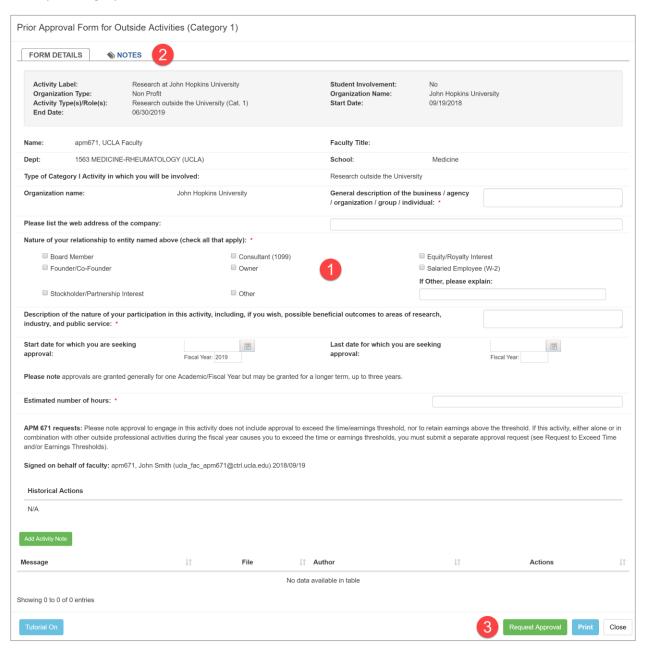


- 2. **Division Reviewer:** Ted, the Division Reviewer, sees Dr. Liang's request in his UC OATS workspace. He reviews the Category I form for accuracy and details. All required information is on the form, so he marks the form as "Reviewed".
- 3. **Department Reviewer:** Jan, the Department Reviewer, checks over Dr. Liang's request and marks it as "Reviewed".
- 4. **Approver:** Dr. John, the Department Chair, receives Dr. Liang's request in UC OATS. He reviews and approves the form.

The form will continue through the review process until it is approved by the Vice Chancellor/ Provost/ Chancellor, at which point Dr. Liang will be permitted to begin engaging in the activity.

3.2 Category I Form

The **Prior Approval Form for Outside Activities (Category 1)** will appear automatically if your reported activity is category I.

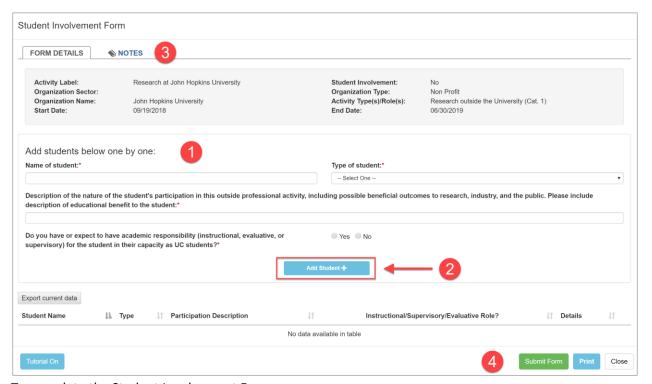


To complete the prior approval form do the following,

- (1) Fill out the Prior Approval Form for Outside Activities (Category 1) form
- (2) Click the **NOTES** tab to add or review notes and/or documentation.
- (3) Click **Request Approval** or click the **Close** button to close the form without saving. You may return to the form at a later time to complete it.
- (4) The form will be routed to the appropriate reviewer(s) and approver(s).

3.3 Student Involvement Form

The **Student Involvement Form** will automatically appear if you indicated you will be involving a student in your reported activity. Involvement of students in the outside professional activities may, under certain conditions, offer the student potential educational benefits. However, the relationship between the faculty member and the student must be protected from influences or activities that could interfere with the student's learning and must be consistent with the goals and ideals of the University (The Faculty Code of Conduct, APM - 015). A faculty member involving a student in outside activities has the responsibility to ensure that the student's participation does not interfere with the student's academic obligations. (APM - 671-8-f).



To complete the Student Involvement Form,

(1) Fill out the required fields.

Type of Student

- Graduate academic degrees These include academic doctoral, academic master's and professional doctoral degrees in the physical sciences, social sciences, arts, humanities and engineering/computer science.
- Graduate professional degrees UC's professional degrees include professional master's and professional practice degrees in fields such as law, medicine, business, education, architecture, public policy and the arts. The graduate professional category includes professional master's degrees (e.g., M.B.A., M.Ed.) and professional practice degrees (e.g., J.D., M.D.).
- Professional practice degrees may also include those in Public Health, Social Welfare, Journalism, and Veterinary Medicine.

Do you have or expect to have academic responsibility (instructional, evaluative, or supervisory) for the student in their capacity as UC students?

• Are you on the student's thesis committee? Are you or do you expect to be the student's classroom instructor? Do you serve in any role where the student relies on you for feedback that will affect the student's academic career?

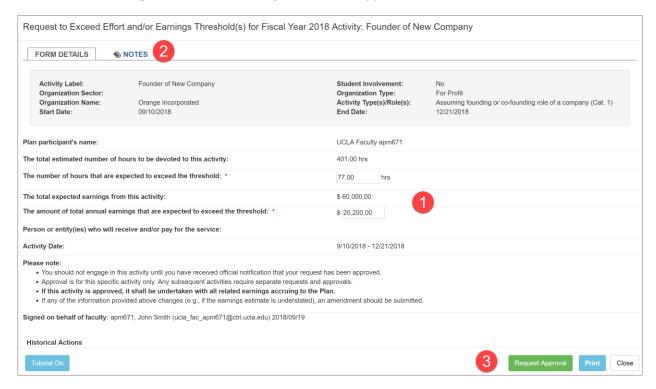
If appropriate, what protection will be put in place to ensure that the student continues to make adequate progress on degree work? How will the student be compensated?

- Typical mechanisms may involve assigning an alternate advisor or a co-advisor for the duration of the student(s) association with the outside activity (please include the name of the temporary alternate faculty advisor), or the identification and/or assignment of other avenues of guidance for the student should any conflicts arise. You may also use this field to describe any other circumstances regarding your supervision of the student at UC or at the activity site.
- (2) Click the Add Student + button to add the student to the form.
- (3) Click the **NOTES** tab to add additional details such as,
 - What year is the student?
 - How many hours will they be participating?
 - If working in a lab, is the lab OSHA approved?
 - Has the student completed all necessary safety training?
 - Am I going to have a supervisory role? If yes, is there a possible conflict of interest?
- (4) Click **Submit Form** or click the **Close** button to close the form without saving. You may return to the form at a later time to complete it.
- (5) The form will be routed to the appropriate reviewer(s) and approver(s).

3.4 Exceed Time and/or Earnings Threshold for Fiscal Year Requirement(s) Form

Important Note This feature may not be available at all UC campuses.

If you are involved in an activity that will exceed your time or earnings threshold, the **Request to exceed effort and/or earnings threshold for fiscal year** form will appear.



To complete the Request to Exceed Effort and/or Earnings Threshold for Fiscal Year,

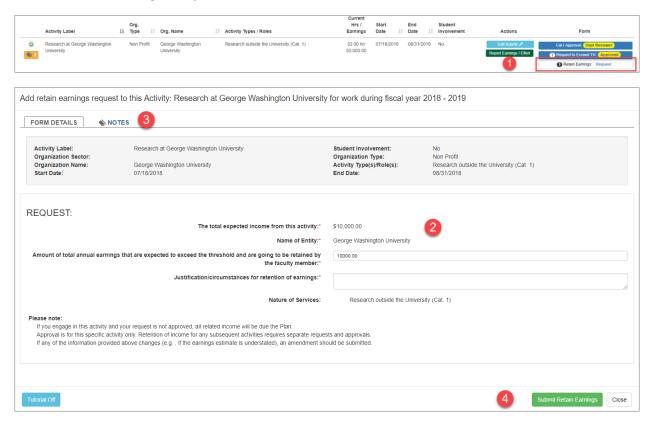
- (1) Verify the information on the form is accurate.
- (2) Click the **NOTES** tab to add or review notes and/or documentation.
- (3) Click **Request Approval** or click the **Close** button to close the form without saving. You may return to the form at a later time to complete it.
- (4) The form will be routed to the appropriate reviewer(s) and approver(s).

3.5 Requesting to Retain Earnings

Important Note • This feature may not be available at all UC campuses.

Once a request to exceed threshold is approved, the option to retain earnings will appear. To request to retain earnings,

1. Click Retain Earnings : Request



- 2. Complete the form with detailed information.
- 3. Click the NOTES tab to add or review notes and/or documentation
- 4. Click **Submit Retain Earnings** or click the **Close** button to close the form without saving. You may return to the form at a later time to complete it.

4 ANNUAL CERTIFICATION

As a faculty member you are required to file certification of adherence to the policy each fiscal year, even if you did not engage in any outside professional activities during the year.

4.1 How to Complete Annual Certification

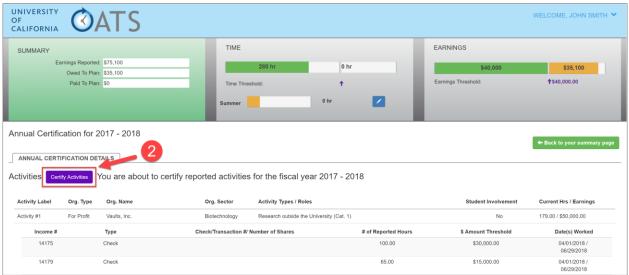
When it is time to complete annual certification you will receive an email notification and the annual certification button will be made available in the UC OATS workspace. You will not be able to complete annual certification if any prior-approval forms or payments are pending or in progress.

To complete annual certification,

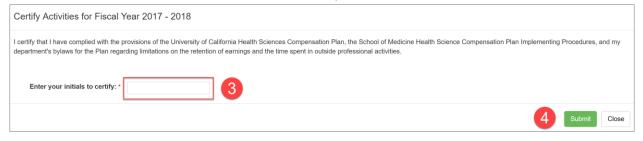
Click the Annual Certification button.



(2) View and confirm the list of reported activities is accurate and up to date. Once confirmed, click the **Certify Activities** buttons.



(3) Review the certification statement and then enter your initials.



(4) Click the Submit button.

4.1.1 Annual Certification - Action Required

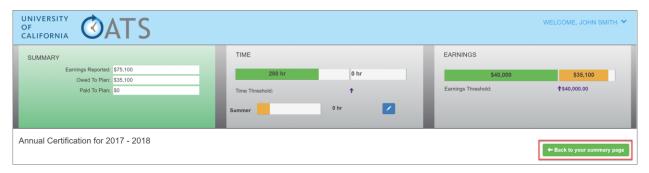
You will receive a disclaimer instead of a certification confirmation page if you have any pending payments or approvals.



The orders that require attention will be highlighted in red.

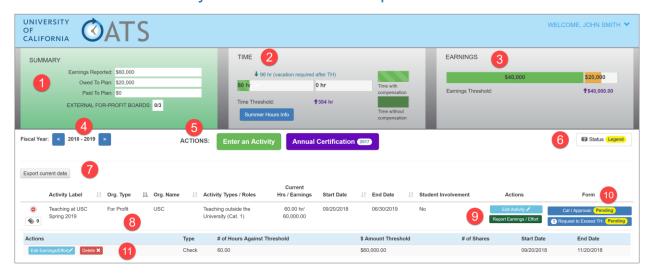


Click the **Back to your summary page** to resolve the issue. Once the issue is resolved, complete steps 1 through 3 again.



5 APPENDIX A


5.1 Deans and Faculty Administrator Workspace Overview



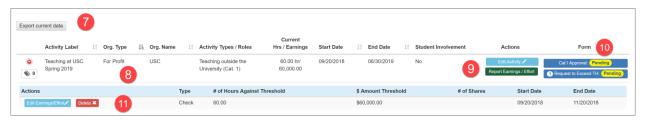
The following is an overview of the UC OATS workspace tailored to deans and faculty administrators.

- (1) **Summary** Total reported earnings and plan balance
 - Earnings Reported Total earnings reported in activities
 - Owed To Plan Earnings owed to the plan due to exceeding earnings threshold
 - o Paid To Plan Total amount paid to the plan
 - o External For-Profit Boards The number of external boards currently held
- (2) Time Total number of hours reported for all activities.
 - Striped Green indicates the total number of compensated hours reported within the threshold
 - Solid Green indicates the total number of uncompensated hours reported within the threshold
 - Gold indicates the total number of hours that exceed the threshold
 - Summer Hours Info indicates the total number of summer hours reported in activities.
 Note: This section will only appear during the summer months, and it is only relevant when you draw summer salary from your UC campus.
 - The summer button will be visible until you click it and input your summer working hours. Once the summer working hours are entered, a bar will appear indicating the allowed number of Outside Professional Activities working hours.
- (3) Earnings Earnings threshold details
- (4) **Fiscal Year** The fiscal year of the current reporting period (e.g., 07/01/XX--6/30/XX). Click either the forward or back arrow to change the fiscal year.
- (5) Actions
 - Enter an Activity Click the Enter an Activity button to enter a new activity, a prior approval request for a Category I activity may appear depending on the type of activity you select.
 - Annual Certification Click the Annual Certification button to complete your annual certification.

(6) Status Legend – Explanation of form status and activity category types.



(7) Export Current Data – Click the Export current data button to download the current activity data.



(8) Reported Activities

- Expand Button click to expand the activity record to view, edit, or delete reported hours/effort
- © Collapse Button click to collapse the activity record to view, edit, or delete reported hours/effort
- Notes Button click to view or "Add Activity Note(s)" for reviewer(s) and approver(s). Reviewers and approvers can also add notes for you and other reviewers and approvers. Important note: there is no delete option and all notes and attachments are visible to anyone who has access to the record in a reviewer/approver's queue. You can also attach relevant files such as consulting or compensation agreement. However, attaching it here does not mean that it has been reviewed or approved by relevant campus officials for either legal or university policy
- (9) **Actions** the list of available actions for each activity.
 - Edit Activity Updates are limited to Activity Label, Type, Organization Name, and involving a student.
 - Report Earnings/Effort Add earnings and/or effort to the listed activity
 - Delete Removes the selected activity. This option is only available when there are no reported earnings/hours on the activity.
- (12) **Forms** Forms associated to related activity record that have been submitted for review and preapproval. The current status of the form will be highlighted in yellow. Click the form to view or print.
- (10) Earnings/Effort Actions Available actions for reported earnings/effort.
 - Edit Earnings/Effort Update hours spent and compensation received from this activity
 - Delete Removes the selected earnings/effort detail

6 APPENDIX B

6.1 General Terms

Day

A day is defined as 8 hours, unless they are podium hours. Podium hours equals 1.33 podium hours/ 1 normal hour.

6.2 Category I Terms

Administration of a grant outside the University

Refers to administration of a grant through an institution other than UC. Grants submitted on behalf of a professional society are exempt from this restriction; they are not considered a Category I activity.

Assuming an executive or managerial position outside of the University

Examples: CFO, CAO, COO, President, a leadership role. Not board membership or an advising role.

Assuming founding or co-founding role of a company

Refers to your activity as a founder or co-founder that requires significant professional commitment during the current reporting period.

Employment outside the University

Refers to establishing a relationship as a salaried employee outside of UC, i.e., individual receives an IRS W2 form for the purpose of tax reporting.

Teaching outside the University

Refers to any of the following: a sustained teaching assignment at a non-UC institution; teaching with an appointment and/or compensation at a non-UC institution. Teaching at a formally-affiliated UC site does not require prior approval.

Research outside the University

Refers to participation in research under the auspices (i.e. control/management/direction) of another institution as judged by such considerations as to whether the research occurs while in-residence at the other institution and the non-UC institution has claims on the resulting intellectual property or attribution.

6.3 Category II Terms

Serving on board of directors outside the University

Serving on a board of directors outside the University, whether compensated or uncompensated.

Providing or presenting a workshop for industry

Providing or presenting a workshop for industry.

Consulting for non-profit health or education-related organization

Consulting for a non-profit health or education-related organization.

Consulting for government agency

Consulting for a government agency.

Consulting for non-profit entity

Consulting for a non-profit entity.

Consulting for for-profit entity

Consulting for a for-profit entity.

Consulting under the auspices of UC

Consulting activity under the auspices of the University of California.

Add'l University-compensated teaching (CME & UNEX)

Refers to additional University-compensated teaching, including teaching for UNEX (University Extension) courses and programs (see APM - 662, Additional Compensation: Additional Teaching), other continuing education programs run by the University, and self-supporting UC degree programs. These are teaching activities outside of the assigned teaching load. If the department assigns the teaching activity, it is not considered an outside activity. For example, campus sponsored executive education.

Consulting or testifying as an expert or professional witness

Consulting or testifying as an expert or professional witness.

Providing outside consulting or compensated professional activities performed for Los Alamos National Security and Lawrence Livermore National Laboratories

Because of the nature of their relationship to the University, consulting specifically for the Board of Governors Science and Technology Committee of Los Alamos National Security, LLC and Lawrence Livermore National Security, LLC does not require disclosure in annual reporting or prior approval and does not count toward the faculty member's maximum of 39/48 days of outside professional activities.

Other income-generating activities specified in approved Implementing Procedures

Other income-generating activities specified in approved implementing Procedures.

6.4 Category III Terms

Attending and presenting talks at university/academic colloquia and conferences

Attending and presenting talks at university/academic colloquia and conferences.

Developing scholarly or creative works

Developing scholarly or creative works.

Serving on government or professional panels or committees or as an officer or board member of a professional or scholarly society

Serving on government or professional panels or committees or as an officer or board member of a professional or scholarly society.

Reviewing manuscripts, acting in an editorial capacity

Reviewing manuscripts, acting in an editorial capacity.